

MODEL 65034: VINYL WINDOW

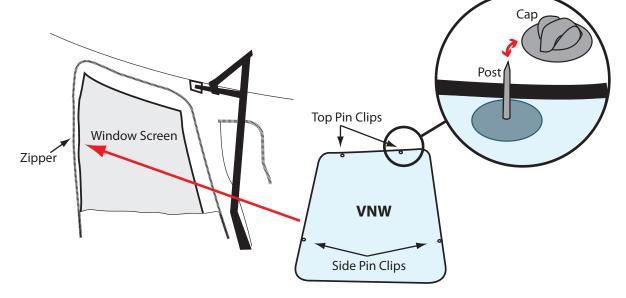
ID **Item Description VNW** Vinyl Window **VNB** Storage Bag (not shown) Qty

SEC

1.1

VINYL WINDOW INSTALLATION INSTRUCTIONS

From the inside of the Tent, with the desired window unzipped, place the Vinyl Window (VNW) between the screen and the canvas with the zipper.



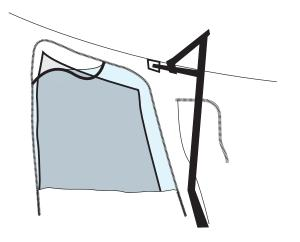
SEC 1.2

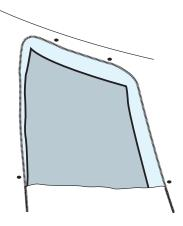
Tuck the Vinyl Window between the screen and the canvas with the zipper, with the posts of the Pin Clips pointed towards the interior of the Tent.



1.3

One at a time, remove the cap from each of the four Pin Clips and poke the post through the canvas. Replace the caps





Note: When properly installed, the window can be zipped closed with Vinyl Window in place.

11/5/2013